
D-SUB Series



D-Sub Standard 9PIN Series D-Sub Hi-Density 15PIN Series



Product

D-SUB

1. Panel Side	
Standard D-SUB 9 PIN Panel Screw(6mm) Part No.GT1412 Series.	62
Standard D-SUB 9 PIN Panel Screw (5mm + 6mm) Part No.GT1413 Series.	62
2. Cabel End	
Standard D-SUB 9 PIN Cable End Part No.GT1413 Series.	62
Standard D-SUB 9 PIN Field Installable Cable End Part No.GT141350-02090.	62
1. Panel Side	
1. Panel Side	
HI-Density D-SUB 15PIN Panel Part No.GT1463 Series.	63
2. Cable End	
HI-Density D-SUB 15 PIN Cable End Part No.GT146 Series.	63
HI-Density D-SUB 15 PIN Field Installable Cable End GT146340//GT146350	63
3. Cap	
Cap Plastic For D-SUB Part No.GT1C4 Series.	64

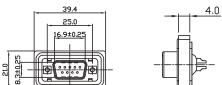
Material		
	D-SUB 9 Pin	HD-SUB 15 Pin
D-SUB Housing (Male // Female)	Thermoplastic	Thermoplastic
D-SUB Shell (Male // Female)	Cold Roller Steel, Ni Plated	Cold Roller Steel, Ni Plated
D-SUB Contacts (Male // Female)	Copper Alloy , Au Plated	Copper Alloy , Gold Flash
Panel Housing	Thermoplastic	Thermoplastic
Panel O-Ring	Silicone	Silicone
Panel Screw #4-40 UNC	Copper Alloy , Ni Plated	Copper Alloy, Ni Plated
Glue	Ероху	Ероху
Cable End Housing	Thermoplastic	Thermoplastic
Inner Mold // Over Mold	PVC	PVC
Cable End Rubber Pad	EPDM	EPDM
Cable End Screw #4-40 UNC	SUS 303	SUS 303
Cable End Gasket	EPDM	EPDM

-

Technical Data	
Insulation Resistance	DC500V±10% $^{\rm y}$ test for 1 minute and the insulation resistance should be more than100MΩ
Dielectric Withstanding Voltage	1000 V AC contact-to-contact, for 1min.
Contact Resistance	30mΩ at 10mA Max.
Durability	500 cycles insertion/extraction cycles at a maximum rate of 200 cycles per hour.
Thermal Shock	5 cycles at -40°C / +105°C [,] after the test, the function and appearance can't be impacted.
Waterproof Test	Submersion in water 1 meter for 30minutes.
Temperature Range	-40°C / +85°C
Wire Gauge	20 AWG~24 AWG
Current Rating	5.0A


Standard D-SUB 9 Pin Panel





At Rear of Panel	Cable Length	Ordering No.
D-SUB 5A 9P Panel Male Solder (Screw 6mm)		GT141210-02090
D-SUB 5A 9P Panel Female Solder (Screw 5mm + 6mm	•	GT141300-02090
D-SUB 5A 9P Panel Male Solde (Screw 5mm + 6mm)		GT141310-02090
D-SUB 5A 9P Panel Female Solder (Screw 5mm + 6mm	•	GT141380-02090
D-SUB 5A 9P Panel Male Solder (Screw 7mm)		GT141410-02090

Standard D-SUB 9 Pin Cable End



HI-Density D-SUB 15 Pin Panel

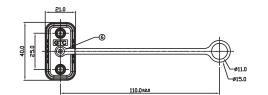
39.4 25.0 16.2±0.25	4.8 4.0 9.4 11.0
At Rear of Panel Cable Length	Ordering No.
D-SUB HD 5A 15P Panel Female Solder (Screw 5mm)	GT146100-02150
D-SUB HD 5A 15P Panel Female Solder (Screw 5mm+6mm)	GT146300-02150
D-SUB HD 5A 15P Panel Male Solder (Screw 5mm+6mm)	GT146310-02050

HI-Density D-SUB 15 Pin Cable End



D-SUB Series Connector Cap





Appearance	Ordering No.
Cap Plastic for D-SUB Screw Panel	GT1C413002
Cap Plastic for D-SUB Screw Panel With Plastic Lanyard	GT1C413032
Cap Plastic for D-SUB Stainless Screw Panel With Metal Lanyard	GT1C414012
Cap Plastic for D-SUB Stainless Screw Panel With Plastic Lanyard	GT1C414032